

International Pathology

INTERNATIONAL PATHOLOGY (ISSN 0020-8205) published quarterly by the International Academy of Pathology.

Circulation 23,000 worldwide.

IAP WEBSITE

http://www.iaphomepage.org

PRESIDENT

George Kontogeorgos
Former Head, Department of Pathology,
"George Gennimatas" General Hospital of Athens
Athens, Greece
E mail: gkonto@med.uoa.gr

SECRETARY

Ray McMahon

Consultant Pathologist, Manchester Royal Infirmary

Manchester Medical School

Manchester, UK

email:.Secretary@iapcent.org

www.iapcentral.org

TREASURER

Henry D. Tazelaar Professor and Chair Department of Laboratory Medicine and Pathology MayoClinic College of Medicine Scottsdale, AZ, USA

EDITOR

Robin A. Cooke
Mayne Medical School, University of Queensland
and Pathology Queensland
Brisbane, Australia
E-mail: cooker@ozemail.com.au

DESIGN

Luke Perkins Graphics Brisbane, Australia Email: l.perkins@bigpond.com

EDITOR OF THE NEWS BULLETIN

Expressions of interest are called for this position that will become vacant in the latter half of 2017.

For further information contact: Prof. Ray McMahon, Sec of the IAP secretary@iapcent.org

A NEWS BULLETIN

Message from the newly appointed President

Dear members of the International Academy of Pathology, I feel pleased and honored to be Installed President of the IAP and I take this opportunity to express my sincere thanks to all present and past members of the Executive Committee for their broad support. IAP is the largest Society of Pathology with approximately 20,000 members and 55 Divisions worldwide.

As Vice President for Europe for more than 10 years I realized that there is a wide heterogeneity of education levels in Pathology among countries I visited. Several countries are underserved in Pathology and they deserve support. Given that education is the priority of the Academy, I have to work hard in collaboration with all executives to achieve the maximum of this mission. Certainly, education needs improvement and innovations to achieve harmonization.

I have to give credit to the Education Committee of the IAP for having been very active and generous during the last decade, by providing financial support to local scientific events organized by underserved countries, and by offering bursaries to junior pathologists to participate in the IAP International Congresses.

Several issues have come out during the last years, including the introduction of Assemblies, composed of IAP Divisions of certain geographic areas. Assemblies can play an important role in the educational harmonization, and can also motivate pathologists of neighboring countries either to join them or to form their own Divisions. The Schools of Pathology also contribute to the educational activities by organizing annual programs.

Another significant project that offers assistance to underserved counties is the Goodwill/ Visiting/ IAP Ambassador program. "IAP Ambassadors are invited to provide educational and other activities to underserved areas". According to my personal experience as an IAP Ambassador in two separate visits, I found this program as an extremely important educational tool. For this reason, I plan to continue and reinforce it, by recruiting internationally recognized tutors to offer their valuable knowledge.

Telepathology including virtual microscopy, teleconferences and webinars represent modern and powerful educational means. Webinar broadcast

Continued back page

Vol 57 No 4 2016



President George Kontogeorgos in his Presidential regalia -Medal and gavel.



Above: The detail of the front side of the Presidential medallion together with a newly minted President's lapel pin. The Presidential medallion was presented to the IAP by Dr. Kash Mostofi in 1976. (Kash was one of the initiators of the modern IAP). The first medallion was lost/stolen. Dr. Mostofi presented a replacement medallion in 1996. The gavel was made from a piece of timber saved from the demolition of the first Army Medical Museum at the



Armed Forces Institute of Pathology in Washington. It was also presented to the IAP by Kash Mostofi in 1976. The gavel is a symbol of the legal powers of the President.

Above right: The reverse side of the Presidential medallion.

Report of the XXXI International Congress of the International Academy of Pathology and the 28th Congress of the European Society of Pathology

Köln Messe in Cologne, September 25 to 29, 2016.

This jointly organized meeting will go down in the 1 annals as a highly successful scientific congress. It is a milestone in the cooperation between two great societies devoted to pathology, the International Academy of Pathology (IAP) and the European Society of Pathology (ESP) which together represent more than 6000 pathologists in Europe, and thus the largest group of pathologists in the world.

The successful organization of this congress was a gratifying developmental process, which eventually led to a truly joint program. In contrast to similar attempts by other societies we were really acting like one society, and not two societies running two congresses at the same time in one building. Both societies have a common message, to advance the knowledge in pathology by organizing congresses in different countries so that pathologists from underserved and neighboring countries can attend these meetings and take advantage of the close proximity to their home countries and short travel distance.

The well balanced scientific program attracted 3163 delegates from 104 countries. In total 4.103 persons registered in the conference including 167 accompanying persons and 670 persons from 90 companies.

Most participants came from Europe, but there was also a big group of colleagues coming from non-European countries.

2082 abstracts were received. Out of these 192 abstracts were selected by the scientific committee as oral free presentations, 956 as posters, and 577 as electronic posters. The quality of most abstracts was good or very good, many were excellent or even outstanding.

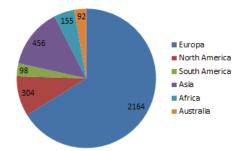
We invited 471 speakers including 4 key note lecturers who all gave excellent presentations.

100 bursaries were provided for applicants from Europe and non-European countries. These bursaries



Dietmar Schmidt (President of the Congress) and Pierre Bedossa (President of the ESP at the opening ceremony).

Participants incl. accompanying persons by continents





Schmidt (Managing Director of the German Division of the IAP), hand



Martina Schmidt (CEO German Division of IAP) with longtime Secretary / Treasurer of the Division Prof. Klaus-Michael Müller. Martina was the chief organiser of the Congress. She worked very hard in the 6 years leading up to the Congress and its success was due in no small measure to her dedicated service, above and beyond the call of duty.



Fatima Carneiro (Organiser of the scientific programme for Cologne, Porto, Portugal), Maria Abreu e Lima (Recife, Brazil), Manuel Sobrinho Simoes (Porto, Portugal)

covered registration, travel, and lodging. Altogether, we spent slightly more than 100.000 € for this purpose. In addition, 38 Bursaries were offered by the IAP central to non-resident applicants, 15 bursaries were provided by the British Division of the IAP, and 6 more bursaries were offered by the Vladimir Totović Foundation.

The strong support from the industry was highly appreciated. As it is true for most congresses the congress in Cologne would not have been possible in this impressive format without support from the industry. It was frequently stated by the exhibitors that they liked the content of the program, the setting in the KölnMesse with a close proximity of the plenary hall, the poster exhibition area





Three important support staff Nadine Llombart-Bosch, Ryta Kloppel, Dietlind Schmidt



Ismail Matalka and the Arab Division team accept the flag and the responsibility for the Congress in 2018 at the Dead Sea, Jordan.

and the technical exhibition and the organization by the team of CPO Hanser and the management of the KölnMesse. 90 exhibitors were present who rented 1.124 sqm exhibition space net.

The congress offered also a wide range of tours for accompanying persons in and around Cologne which were very well attended. 902 registrations for the concert in the Cologne Cathedral were received, 402 colleagues attended the congress party. Both events were really special and highly memorable. I'm pretty sure that not only for me but for most of you the Congress Concert in the Cologne Cathedral was a very special highlight.

We would like to thank all colleagues and all the other people who were involved with the organization of this congress. Thank you to the conveners who did a wonderful job in putting together an excellent program. Martina Schmidt deserves special thanks. She has achieved her task as managing director with great bravura. Above all, she was always able to answer difficult organizational questions and solve



David Hardwick presenting Francisco Couto with a gold medal of the IAP and a citation. The medal was presented for outstanding service to the Indian Division of IAP over many years as Secretary, and first Editor of the News Letter of the Division. Then as President and organiser of an International Meeting of the Asia Pacific Assembly of the IAP. After retiring from these positions he continued as an adviser to the Division and lecturer in nearby countries.



Australasian, Japanese and Singapore Divisions bidding for the right to host the 2022 Congress. The vote was very close and the Australasian Division won.

problems because of her clearly structured work style.

We are grateful to the team of CPO Hanser and to Raed al Dieri and the team in the ESP office in Brussels who cooperated very well with Martina. To me CPO Hanser was an excellent PCO of this congress.

Our thanks also go to the officers of the IAP, especially the President of the IAP Eduardo Santini de Araujo, who strongly believed in

Continued page 5



Opening Ceremony: Dance troupe performing in the style of the Annual Cologne Canival that is held each November. They did basic Scottish and Irish type dance steps but there were 4 or

5 couples who performed basic but very well performed lifts and then very spectacular moves

David Hardwick and Antonio Llombart-Bosch presenting Eduardo Santini-Araujo with a gold medal of the IAP for his services to pathology, particularly in Argentina and more widely in Latin



Paula Abrieu et Lima (Recife, Brazil) Representative for International relations on the Committee of the Brazil Association of Pathology / Brazilian Div of IAP.



Nina Gale, Stovea, Llubiana.



Sigurd Lax (Pres of the German Div of IAP) presenting a copy of the 'History of the first 50 years of the ESP' and a citation, to the Keynote speaker Robert Kurman (currently Emeritus Richard TeLinde Distinguished Professor of Gynecologic Pathology at Johns Hopkins Hospital, Baltimore, USA).




Above and right: Some of the 100 pathologists attending the Congress with bursaries from the Congress.



Eduardo Santini-Araujo passing the President's medal of office to incoming President George Kontogeorgos (Athens,



David Hardwick and Antonio Llombart-Bosch presenting Charles Ramey with a gold medal of the IAP for his distinguished service in facilitating the transfer of the records of







Below: Eposters.

Hinxton, near Cambridge, UK.

It currently employs 900 people


and conducts investigations

studies on the genetics of


in some other areas including

pathogens. He was introduced

by Pierre Bedossa and Reinhard







is a possibility to advertise the poster in a better way during the

congress? By the way: The congress is great, I do like the social

atmosphere. I met a lot of colleagues and had great discussions.




Eugenia Kogan, Director of the First I.M. Sechenov Moscow State Medical University.




Adokiye Benebo (Lagos, Nigeria), Cornelius Ukah (Nnewi, Nigeria).











Left Thurston Wiech, (Germany, visiting the poster) and Sabine Leh (Norway) demonstrating her poster. I asked Sabine to comment on this method of poster demonstration.



We talked about eposters today, you took an image, and you asked me to give a feedback regarding this kind of poster. What I like about them is:

I do not have to carry a poster roll. The search function works great – the poster is easy to find. I can send a link to colleagues with email and I can post a link in facebook or twitter. What still could be better: The resolution of the histological image in my poster was not optimal;

I think they compressed the images too much. I wonder if there





the idea of a joint congress of the IAP and the ESP. Perhaps this wonderful congress in Cologne can serve as a model for future joint congresses of the IAP and ESP when they happen to be in Europe in the same year.

Last but not least we are extremely grateful to the colleagues in the Scientific Committee, Fatima Carneiro, Han van Krieken from the ESP, and Reinhard Büttner and Sigurd Lax from the German Division of the IAP for their relentless operational readiness, their collegiality and professionalism. Organizing this first joint meeting between the European Society of Pathology and the International Academy of Pathology was a challenging task, but we all really enjoyed working together with so highly professional colleagues.

Prof. Dr. Dietmar Schmidt, Congress President for the IAP

Prof. Dr. Pierre Bedossa, Congress President for the ESP

Martina Schmidt, Managing Director of the German Division of the IAP



Ryta Kloppel, Iancu Emil Plesea (Sec of Romanian Div of IAP), Bernard Maillet (Belgium, Pres of the European Union of Medical Specialists) and Gunter Kloppel (Munich, Emeritus Prof. Kiel and former Editor of Virchows Archiv).



Above: Charles Anunobi, Emanso Umobong, Ezekiel Ugiagbe, Yawale Ilyasu, Olubanji Oguntunde (All from Nigeria).





Nicholas Awolola (Lagos, Nigeria), Abimbola Jimoh (Lagos, Nigeria), Omenogor Alexander Odigwe (Lagos, Nigeria), Olubanji Oguntunde (Lagos, Nigeria), Fred John Obiajulu (Lagos, Nigeria. Now spending 3 months at St Bartholomew's Hospital, London).



Jane Dahlstrom (Sec, Australasian Div of IAP), Ray McMahon (Sec of IAP from UK), Claire Murray (Sec of the British Division of the IAP).



Mojgan Asgari (Sec Iranian Div



Mohenou Isidore Diomande (Ivory Coast).



Alexander Kanibolotsky (Prof of Pathology, Moscow State Hospital, Russia).



Guiryallah Romass Coursam (Chad). Right: Sitki Tuslali & Yihan Tuncer, Turkey



Martin Hale (Johannesburg, South Africa) and Bob Eckstein (Sydney, Australia).



Antonio Cardesa (Barcelona, Spain), Niki Agnanti (Ioayyina, Greece).



Left side: Ann Sandison (Imperial College, Charing Cross Hospital, London), Stefan Ihrler (Ludwig Maximillians University, Munich. Education Rep for the German Division), Silvana di Palma (Bologna, Italy, previously from UK). Right side: Ilmo Leivo (Finland and Sec of ESP. There are about 150 pathologists in Finland), Robin Cooke (Brisbane, Australia. Editor of the News Bulletin of the IAP) and Roddy Simpson (now in Calgary, Canada).



Maria Gere and husband Tibor Tot, Sweden. Maria is interested in gynae path and Tibor in breast path. They had their medical training in Serbia. Then they worked in a small city in Hungary and now they are in a small city in Sweden. Their department is affiliated with Uppsala University. A short comment on Pathology in Sweden:

There are about 300 pathologists and there are two societies - one Pathology and one Cytology. They have one combined annual meeting and a quality control meeting in April or May in Uppsala. There is a central Ministry of Health with County administrations having some say in the management of their own central hospital. There are 21 counties in Sweden with a Central Hospital that has a pathology laboratory. The laboratories try to provide a quality of service that is equivalent to that in Stockholm. They are all designed and equipped in the same way, but the staffing varies. The three large Research Units - Karolinska, Uppsala and Lund have their own administrations.



Below: Marija Misic (Croatia), Luka Brcic (now in Austria but formerly from Croatia), Ray McMahon (Sec of IAP from UK), Iva Brcic (now in Austria but formerly from Croatia).





Above: Right Rama Gopolan (Madras, India) and her sister from the USA Below: Peter Schirmacher (Chairman of the German Soc of Pathology), Dina Tiniakos (Athens, Greece), Luigi Terracciano (Basel, Switzerland).





Above: USCAP delegates to the Council meeting of the IAP. David Kaminksy, Donna Hansel, Henry Tazelaar (Newly appointed Treasurer of IAP), David Grignon, Victor Reuter.

Below: Saeed Khan (Head of Molecular Pathology, Dow Diagnostic Reference and Research Lah, Dow University of Health Science, Karachi, Pakikstan), Maria Zahid, Bushna Sikandar, Muhammad Asif Qureshi (ako firm this Institute).



The 7th Biennial Meeting of the Association for European Cardiovascular Pathology

Sept 23 & 24, 2016.

The meeting was held in the Pathology Department of the University Hospital, Cologne.

Cardiovascular pathology is a Cinderella among other pathology branches and subspecialities. There are only hundreds of devoted cardiovascular pathologists all around the world despite the real burden of cardiovascular morbidity and mortality in the Western world.

The European Association for Cardiovascular Pathology (AECVP) was founded in 2001 in Amsterdam, developing from the European School for Cardiovascular Pathology, which started in 1994. At the moment, the Association has 146 members, mainly from Europe but including some from Australia, Asia and the Americas.

The AECVP brings together pathologists, forensic pathologists and cardiologists actively involved in cardiovascular pathology. It serves as a platform for liaison between pathologists, cardiologists and surgeons as well as basic researchers in the field of cardiovascular diseases. Working with the North American-based Society for Cardiovascular Pathology we have issued various guideline documents on processing samples, education and terminology. The most recent of these are on inflammatory and degenerative diseases of the aorta. AECVP membership offers great opportunities for networking with colleagues who are involved and interested in cardiovascular pathology. Its own website is http://www.aecvp.org/

The AECVP has developed a close liaison with the European Society of Pathology (ESP) and is now a companion society, providing the cardiovascular pathology program in the annual European Congress of Pathology meetings.

The AECVP itself organizes biennial meetings. The first of these was held in October 2004, in Padua. The latest was held 23-24 September 2016 in Cologne, preceding the joint meeting of the ESP and IAP. Prof. Robert Anderson was invited to give the AECVP Michael Davies Distinguished Achievement Award Lecture. The program consisted of three symposia: the Olsen-Gurley Symposium on new frontiers in heart failure, a symposium on sudden unexpected death in forensics - diagnostic approaches and prospects and a symposium on aortic valve stenosis pathology and treatment. The topics were covered by leading pathologists and clinicians. Keynote lectures were given on regenerative medicine and biomarkers by one of the Association's founding fathers, C. James Kirkpatrick and on miRNA in cardiovascular diseases by Andreas Schober. Challenging cases were presented during one of our traditional 'What is it?' sessions. Last but not least there was a free paper session and two poster sessions giving the podium especially to younger colleagues and residents.



L - R: Lukas Kaklamanis (Athens, Council), Katarzyna Michaud (Lausanne, Sec/Treas), Mary Sheppard (London, President), Heike Gobel (Koln, Council and local organiser), Allard van der Wal (Amsterdam, Past Pres), Ivana Kholova (Tampere, Finland, Council), Robin Cooke (Editor of IAP News Bulletin).



Above: Annalisa Angelini (Padova, Immediate Past President) and Cristina Basso (Chair, Education Committee) with the award winners - Joanne Beasley (poster prize), Saranya Singaravel (Best What is it? prize), Dr. Loukas Kaklamanis (education committee), Andrea Di Francesco (lecture prize), Alberto Foa (lecture prize), Amalia Utami (poster prize) and Nielsen Trine Skov (lecture prize).

Below: Annalisa Angelini presents Heike Gobel with flowers in acknowledgement of her role as local organiser of the meeting of the AECVP.



Continued from front page

ing within a frame of 2 hour difference time zones may cover a wide spectrum of countries. The invited pathologists to attend webinars have a real-time feedback; they may ask questions and actively participate in the discussion. Free webinars provide excellent education services, with no travel cost for the participants. We are living in the Internet era, witnessing everyday challenges with a tremendous number of applications and facilities available through cyberspace. I do believe that time has come for a global educational revolution, in order to give power to all and make education possible everywhere.

George Kontogeorgos MD, PhD President of the IAP